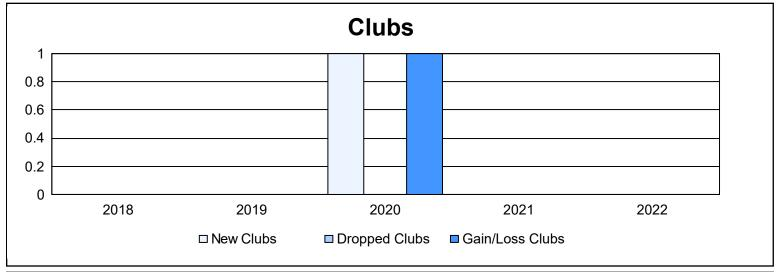
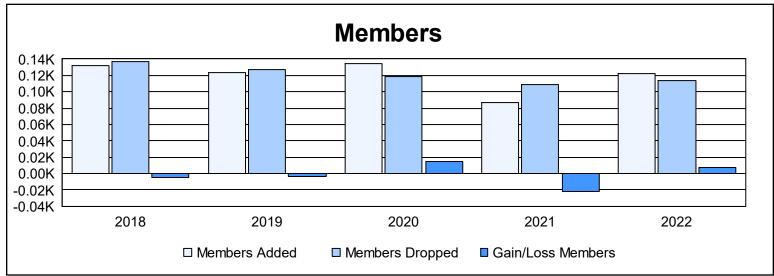
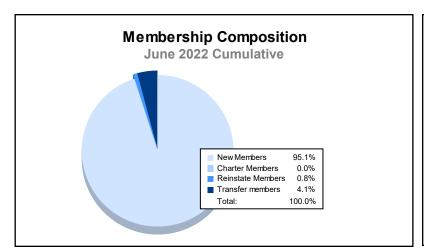
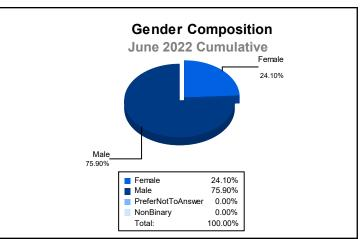
District 108IA3 As of June 2022 Cumulative

Year	New Clubs	Dropped Clubs	Gain/ Loss Clubs	New Members	Charter Members	Reinstate Members	Transfer Members	Total Member Added	Total Members Dropped	Gain/ Loss Members
2017-2018	0	0	0	122	0	6	4	132	137	-5
2018-2019	0	0	0	104	0	9	11	124	127	-3
2019-2020	1	0	1	92	30	4	8	134	119	15
2020-2021	0	0	0	81	0	0	6	87	109	-22
2021-2022	0	0	0	116	0	1	5	122	114	8
Average	0	0	0	103	6	4	7	120	121	-1









MBR0065 Page 2 of 2 2/9/2023 3:02:54PM